Tahua ā-tau 2024-2034 Te Mahere Pae Tawhiti 2024-2034 Long-term Plan 2024-2034













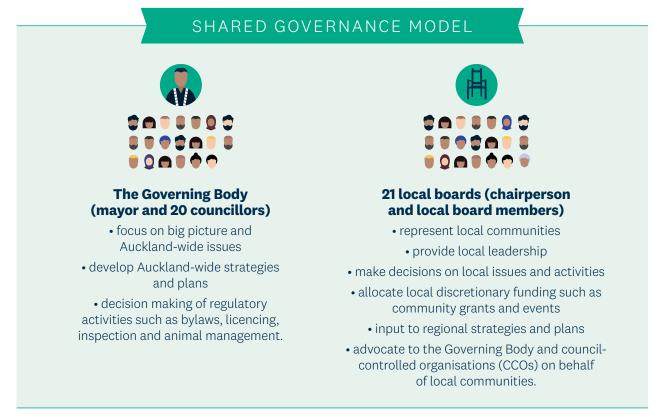
Mihi

Noho mai rā Tāmaki Makaurau, moana waipiata, maunga kākāriki. Mai i ngā wai kaukau o ngā tūpuna, ki ngā puke kawe i ngā reo o te tini, i puta ai te kī mōu. Tū ana he maunga, takoto ana he raorao, heke ana he awaawa. Ko ō wahapū te ataahua, ō tāhuna te mahora, te taiao e whītiki nei i a koe he taonga tuku iho. Tiakina kia meinga tonu ai koe ko 'te tāone taioreore nui o te ao, manakohia e te iwi pūmanawa'. Tāmaki Mākaurau tirohia te pae tawhiti he whakairinga tūmanako mō ngā uri whakaheke o āpōpō, te toka herenga mō te hunga ka takahi ake mā ō tomokanga, te piriti e whakawhiti ai tō iwi ki ngā huarahi o te ora. Tāmaki Mākaurau e toro whakamua, hīkina te mānuka. Tērā te rangi me te whenua te tūtaki. Maranga me te rā, he mahi māu me tīmata, ka nunumi ana ki te pō, whakatārewahia ō moemoeā ki ngā whetū. Ko te oranga mutunga mōu kei tua i te taumata moana. Whakatuwherahia ō ringa, kūmea mai k i tō uma. Tāmaki Makaurau he tāone ūmanga kurupounamu koe; tukua tō rongo kia rere i te ao.

Tāmaki Makaurau who bestrides shimmering seas, and verdant mountains. From the bathing waters of our forebears, and hills that echo with voices that acclaim. Your mountains stand lofty, your valleys spread from them and your streams run freely. Your harbours are majestic, your beaches widespread, the environment that surrounds you is a legacy. Take care of it so that you will always be known as 'the world-class city where talent wants to be'. Tāmaki Makaurau looking to the future, repository of our hopes for generations to come, anchor stone for those who venture through your gateway, and the bridge that connects your citizens to life. Tāmaki Makaurau moving on, accepting all challenges. Where even heaven and earth might meet. Rise with the sun as there is work to be done and when evening comes, allow your dreams to glide among the stars. Perpetual health and growth is beyond the horizon of cresting waves. Open your arms and pull them to your embrace. Tāmaki Makaurau, you are a city where valued business and enterprise thrives; let your good name traverse the world.



He whakarāpopoto mō ngā poari ā-rohe **1.1 Local board overview**



Introduction

Auckland Council has a unique model of local government in New Zealand, comprising the Governing Body (made up of the mayor and 20 ward councillors) and 21 local boards. The Governing Body focuses on Aucklandwide issues while local boards are responsible for decision making on local issues, activities and services and providing input into regional strategies, policies and plans. Together, this is a shared governance model where decisions can be made both regionally and locally.

Local board decision-making comes from three sources:

- 1. **Legislation** local boards are responsible for activities such as community engagement, preparing local board plans, agreeing and monitoring local board agreements and communicating local views to the Governing Body on regional strategies, policies, plans and bylaws.
- 2. Allocation of decision-making for non-regulatory activities the Governing Body has allocated decisionmaking responsibility for certain non-regulatory activities to local boards. Local boards make decisions on, and have oversight of, a broad range of local activities such as local parks, libraries, events, recreational facilities and community activities. Please see Volume 2, Part 3 for the Allocation of decision-making responsibilities for non-regulatory activities.
- 3. **Delegation of decision-making responsibilities** the Governing Body may delegate responsibility for some regulatory activities to local boards and Auckland Transport may delegate some decision-making responsibilities to local boards. Please see Volume 2, Part 3 for the list of delegated responsibilities to local boards.

1.2 Developing local priorities

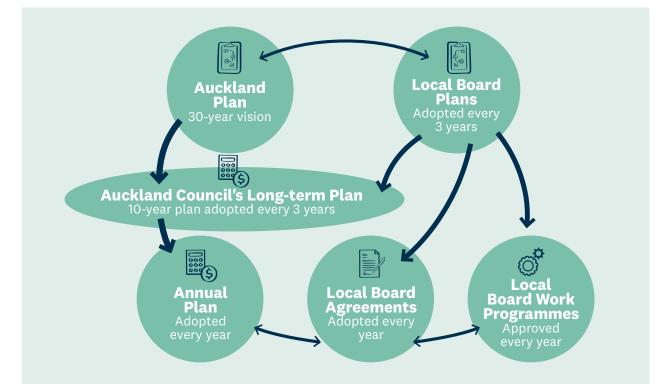
Local board plans are strategic documents that set the direction for local boards and also inform the 10-year budget (long-term plan). Reflecting community priorities and preferences, the plans are developed every three years to guide local board activity, funding and investment decisions. They also influence local board input into regional strategies and plans and provide a basis for developing local board agreements.

Every year, a local board agreement is agreed between the Governing Body and each local board. These local board agreements set out the activities to be provided in each local board area, how those local activities are to be funded, intended levels of service, performance measures and targets, for the year. The agreements take into account local board plan priorities but also reflect Governing Body decisions such as Auckland-wide priorities, budget constraints and trade-offs across all council activities.

Each local board also agrees annual work programmes in line with their local board agreement. These are operational and capital work programmes for the local activities for which they have decision-making responsibility. The work programmes contain specific initiatives and projects in greater detail than appears in a local board agreement. Local board work programmes play a critical role in delivering on the needs of communities and are informed by local board plans.

Local board agreements for 2024/2025 have been agreed between each local board and the Governing Body and are set out in Part 2.

Diagram 1: The relationship between Auckland Council plans and agreements.



Local activities

Local boards have decision making responsibility for a range of activities, as set out in the following list.

- 1. Local Community Services
- 2. Local Planning and Development
- 3. Local Environmental Management
- 4. Local Governance.

Local board agreements outline for each activity area the key initiatives and funding for the 2024/2025 financial year.



1.3 Funding

Auckland Council has a shared governance model for making decisions on local activities. Under the Local Board Funding Policy, funding is allocated to local boards to deliver local services, through the following methods:

- 1. **Asset based services** the Governing Body allocates funds to deliver local activities based on decisions about region-wide service levels. This includes allocation of funds for local asset-based services, such as building a new swimming pool or library.
- 2. Locally driven initiatives an allocation is based on a formula applied to each local board, with the exception of Aotea / Great Barrier and Waiheke Local Boards who agree funding requirements with the Governing Body on an annual basis.
- 3. **Governance services** an allocation is based on the number of elected members and associated administrative costs for each local board.

The total estimated funding allocation for all 21 local boards over the 2024-2034 financial years is shown in following table. The budgets for each local board for the 2024/2025 financial year are included within the individual local board agreements in this volume.

Funding allocation for all local board areas for 2024-2034 by local board

GROSS CAPITAL EXPENDITURE	Annual Plan	Long- term plan									
\$000 Financial year ending 30 June	2023/ 2024	2024/ 2025	2025/ 2026	2026/ 2027	2027/ 2028	2028/ 2029	2029/ 2030	2030/ 2031	2031/ 2032	2032/ 2033	2033/ 2034
Albert-Eden	4,735	3,889	11,619	8,183	8,438	8,610	8,781	9,346	9,533	9,724	9,918
Aotea / Great Barrier	290	400	1,651	1,631	1,637	1,670	1,704	1,813	1,850	1,887	1,924
Devonport-Takapuna	5,077	5,452	5,841	6,124	8,583	8,758	8,933	8,393	8,561	8,732	8,907
Franklin	9,757	7,686	8,043	8,281	12,298	12,822	11,041	10,813	11,029	11,250	11,475
Henderson-Massey	19,340	13,599	8,996	9,669	12,998	12,297	12,543	19,709	25,117	15,303	15,609
Hibiscus and Bays	11,176	13,678	14,922	11,011	13,801	14,105	11,326	10,868	11,086	11,307	11,534
Howick	3,643	7,757	10,782	15,464	16,658	12,727	19,806	33,819	40,574	44,056	14,665
Kaipātiki	7,607	6,880	9,201	16,456	8,378	8,547	8,717	9,387	9,575	9,767	9,962
Māngere-Ōtāhuhu	5,872	6,455	10,127	10,169	10,924	11,552	9,089	10,159	10,362	10,569	10,781
Manurewa	9,401	9,477	6,980	7,023	9,755	9,953	10,179	10,804	11,021	11,241	11,466
Maungakiekie-Tāmaki	9,593	14,532	17,810	9,842	9,303	10,973	11,343	9,201	9,385	9,573	9,764
Ōrākei	3,945	8,141	8,130	6,419	8,309	8,658	7,607	8,096	8,258	8,423	8,592
Ōtara-Papatoetoe	8,017	6,247	8,538	7,559	9,463	9,895	9,326	9,927	10,125	10,328	10,535
Papakura	4,909	3,903	6,351	8,221	6,785	6,923	7,062	8,289	8,455	8,624	8,797
Puketāpapa	2,675	3,234	6,084	5,554	6,094	6,218	6,342	6,751	6,887	7,024	7,165
Rodney	10,050	10,159	9,206	9,909	10,804	10,986	11,208	11,932	12,171	12,415	12,663
Upper Harbour	7,723	13,204	19,734	5,836	6,198	6,327	7,116	6,871	7,009	7,149	7,292
Waiheke	2,894	1,115	3,476	3,128	3,273	3,340	3,407	3,626	3,699	3,773	3,848
Waitākere Ranges	2,184	2,339	4,846	5,025	5,161	5,471	6,232	5,938	6,057	6,178	6,302
Waitematā	9,617	10,693	7,123	7,280	10,062	10,269	10,475	10,203	10,407	10,615	10,827
Whau	13,099	8,097	30,680	31,864	22,505	22,855	29,058	34,407	33,149	9,299	9,485
	151,604	156,937	210,140	194,648	201,427	202,956	211,295	240,352	254,310	227,237	201,511

GROSS OPERATING EXPENDITURE	Annual Plan	Long- term plan									
\$000 Financial year ending 30 June	2023/ 2024	2024/ 2025	2025/ 2026	2026/ 2027	2027/ 2028	2028/ 2029	2029/ 2030	2030/ 2031	2031/ 2032	2032/ 2033	2033/ 2034
Albert-Eden	15,827	16,405	20,588	22,197	22,832	23,560	24,276	24,975	25,953	26,825	27,805
Aotea / Great Barrier	2,462	2,504	3,679	3,963	4,054	4,178	4,270	4,372	4,539	4,659	4,796
Devonport-Takapuna	14,066	16,700	17,249	17,616	18,217	18,756	19,494	20,095	20,961	21,717	22,617
Franklin	17,008	18,141	22,183	24,082	24,869	25,742	26,662	27,608	28,861	29,967	31,234
Henderson-Massey	31,348	33,760	34,966	35,965	37,205	38,419	39,931	41,377	43,173	44,865	46,784
Hibiscus and Bays	23,739	25,727	27,820	29,789	30,671	31,758	32,936	34,146	35,637	36,955	38,496
Howick	32,042	33,761	34,934	37,516	38,893	40,247	41,868	43,375	45,424	47,261	49,414
Kaipātiki	21,696	21,351	24,220	25,833	26,623	27,535	28,500	29,497	30,777	31,939	33,257
Māngere-Ōtāhuhu	21,933	23,565	24,206	24,875	25,647	26,524	27,468	28,400	29,596	30,682	31,905
Manurewa	18,101	18,439	24,846	26,928	27,716	28,641	29,604	30,593	31,824	32,930	34,173
Maungakiekie-Tāmaki	17,901	19,366	20,936	22,635	23,364	24,193	25,064	25,938	27,092	28,119	29,300
Ōrākei	16,871	16,529	18,074	19,504	20,085	20,698	21,348	22,016	22,931	23,741	24,663
Ōtara-Papatoetoe	24,026	23,622	24,231	25,352	26,068	26,907	27,826	28,775	29,929	30,957	32,141
Papakura	15,281	16,709	16,911	17,371	17,813	18,457	19,013	19,699	20,542	21,301	22,193
Puketāpapa	10,386	10,692	13,502	14,631	15,044	15,511	15,977	16,462	17,124	17,694	18,337
Rodney	16,071	17,108	25,442	27,604	28,292	29,327	30,164	31,257	32,520	33,641	34,899
Upper Harbour	16,192	19,333	20,127	20,702	21,350	22,075	22,852	23,647	24,668	25,611	26,669
Waiheke	6,161	6,126	7,260	7,878	8,071	8,347	8,553	8,822	9,177	9,464	9,794
Waitākere Ranges	11,968	12,360	13,069	14,114	14,585	14,954	15,385	15,873	16,137	16,775	17,284
Waitematā	34,565	34,685	35,967	36,963	38,016	39,216	40,424	41,695	43,154	44,489	46,006
Whau	16,245	17,140	21,648	23,510	24,535	25,645	26,920	28,216	29,832	31,300	33,041
	383,887	404,023	451,858	479,028	493,950	510,690	528,535	546,838	569,851	590,892	614,808

Funding allocation for all local board areas for 2024-2034 by local board

Budgets include inflation, interest and depreciation, and exclude corporate overheads.



Te Poari ā-Rohe o Waitākere Ranges 2.19 Waitākere Ranges Local Board

He kōrero mai i te Heamana

Message from the Chair

It has been over a year since the storm and flooding events of 2023. Progress towards recovery out west has been made, though some are still recovering. Supporting our communities to be more resilient is a priority for the Waitākere Ranges Local Board, and we intend making further progress on this throughout 2024 and 2025.

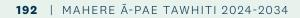
Auckland Council has asked for your say on various issues of importance this year. In February and March, we consulted on the proposed Long-term Plan (LTP). We wanted to hear your thoughts on regional proposals and the board's proposed priorities and advocacy items. In May, we formalised our feedback on the LTP. As part of this, we presented to Council on some of the key projects we believe need further resourcing and funding, including making improvements to Glen Eden, a greater emphasis on environmental protection and better resourcing of the Waitākere Ranges Heritage Area.

The Waitākere Ranges Heritage Area is an area of national significance with its own legislation, the Waitākere Ranges Heritage Area Act. This legislation underpins much of our work as a local board as the Heritage Area is a key focus for us. We have heard our community express how important this area is to them, yet we believe its funding is inadequate and that we can and should do better.

I would like to take this opportunity to thank everyone for their feedback and also for the tremendous amount of voluntary work that happens out west. With the help of the community, we intend to continue to work on protecting and enhancing the area. Where we live is very special, and it deserves our ongoing care and attention.

Ngā mihi,

Greg Presland Chair Waitākere Ranges Local Board





Waitākere Ranges Local Board area



WĀHANGA TUARUA: NGĀ PĀRONGO ME NGĀ WHAKAAETANGA A NGĀ POARI Ā-ROHE | 193



Waitākere Ranges Local Board Plan 2023

The Waitākere Ranges Local Board Plan 2023 sets out the aspirations the local board has for the area. The outcomes in the Waitākere Ranges Local Board Plan are:

Ō Tātou Tāngata

Our People

Our distinctive and diverse communities are thriving, resilient and adaptable. People are connected, feel a sense of belonging, and work together to support wellbeing.

Tō Tātou Taiao

Our Environment

Biodiversity is enhanced, significant ecological areas are protected and restored as a sanctuary for native plants and wildlife. Our people are connected to and care for the environment. The mauri of our freshwater streams, the Manukau Harbour, and West Coast lagoons and wetlands are restored.

Tō Tātou Hapori

Our Community

Parks, facilities and services are accessible and meet the needs of our diverse urban and rural communities. Arts, culture and creativity are a celebrated part of living in the west. Māori culture and identity are visible and valued.

The local board agreement outlined in this document reflects how we plan to support these outcomes through agreed activities in the 2024/2025 financial year. In addition, each local board carries out responsibilities delegated by the Governing Body in accordance with the delegated power, and with the general priorities and preferences in the local board plan.

Working with Māori

Delivering on Auckland Council's commitment to Māori at a local level is a priority for local boards. The council is committed to meeting its responsibilities under Te Tiriti o Waitangi / the Treaty of Waitangi and its broader statutory obligations to Māori.

To meet this commitment, the Waitākere Ranges Local Board Plan seeks to deliver outcomes for Māori. Initiatives that deliver Māori outcomes are those which support Māori identity and culture, advance Māori wellbeing and support Māori to participate in local decision-making as identified in the "Kia Ora Tāmaki Makaurau" framework. Examples of this include:

- strengthening our governance partnerships with mātāwaka and mana whenua partners
- support for local projects and activities that contribute towards Māori educational, cultural, leadership, and employment outcomes, such as funding rangatahi-led Matariki activations
- taking opportunities to create a Māori identity in our parks and facilities through actions such as naming or renaming and sharing stories about the area's heritage through interpretative signage
- an operational maintenance contribution to Hoani Waititi Marae
- providing funding for mana whenua engagement governance hui.

Ō Tātou Wāhi

Our Places

We have thriving town and village centres, connected by a reliable, resilient and sustainable transport network. The Waitākere Ranges Heritage Area is protected and restored for current and future generations. The relationship with Te Kawerau ā Maki and Ngāti Whātua is acknowledged.

Tā Tātou Ōhanga

Our Economy

Sustainable local economic activity is supported. Our business centres are active and successful. Homebased businesses and innovation are fostered. Opportunities for rural activities continue.

Waitākere Ranges Local Board Agreement 2024/2025

Planned operating and capital spend in 2024/2025

Key areas of spend	Community Services	Environmental Services	Planning Services	Governance	Total
Planned Operating Spend 2024/2025	\$10.1 million	\$1.5 million	\$104,000	\$676,000	\$12.4 million
Planned Capital Spend 2024/2025	\$2.3 million	-	-	-	\$2.3 million

Priorities by activity area

Auckland Council's 2024/2025 funding priorities for local activities which contribute to key community outcomes in the Waitākere Ranges local board area are set out below under each local activity.

Local Community Services

We support strong, diverse, and vibrant communities through libraries and literacy, arts and culture, parks, sport and recreation, and events delivered by a mix of council services, community group partnerships and volunteers.

Our annual budget to deliver these activities includes operating costs of \$10.1 million and capital investment of \$2.3 million.

The key initiatives we have planned for 2024/2025 include:

- supporting work towards community and business emergency response plans and resilience programmes
- continuing to fund Te Uru and other community arts partners to deliver a programme of community arts activities and events
- supporting community groups to receive funding through contestable grants
- providing quality programmes and services at Glen Eden and Titirangi libraries
- maintaining and improving parks, community buildings and spaces for recreation.

The local community services and key initiatives outlined above contribute towards achieving the following outcome/s in the Waitākere Ranges Local Board Plan:

- our communities are resilient and strong
- a network of vibrant arts and culture organisations, facilities and events that enliven the west
- people from our diverse communities are connected and feel as though they belong
- our libraries and facilities provide engaging spaces at the heart of the community
- our parks and open spaces provide opportunities for recreation and enjoyment by the surrounding local communities, and a place for nature.

Levels of Service

We measure our performance against the following measures for each local priority. The level of service statement is in bold below. Please note these measures are developed and measured across all local boards.

Performance measure	Actual 2022/2023	Target	Long-term Plan Target 2024/2025		
Enable a range of choices to access community services and recreation opportunities					
Number of visits to library facilities ¹	200,273	218,800	197,000		
Percentage of time physical library services are accessible to the community	New Measure	New Measure	100%		

Percentage of local community facility asset components that are not in poor or very poor condition	New Measure	New Measure	80%		
Number of local community events delivered	New Measure	New Measure	15		
Provide opportunities for communities to lead and deliver the	neir own initiativ	ves			
Number of partner organisations and groups funded to deliver placemaking activities	New Measure	New Measure	50		
Provide urban green spaces (local parks, paths and Ngahere) and access to the coast					
Percentage of local parks, facilities and spaces meeting maintenance quality standards.	New Measure	New Measure	90%		
Percentage of local open space asset components that are not in poor or very poor condition	New Measure	New Measure	94%		

¹There are no intended service level changes to libraries, the baseline for the target has been reviewed to reflect post-pandemic realities, changes in foot traffic capture methodology and changing customers' preferences and demand.

Local Planning and Development

Local planning and development includes supporting local town centres and communities to thrive by developing town centre plans and development, supporting Business Improvement Districts (BIDs), and heritage plans and initiatives.

Our annual operating budget to deliver these activities is \$104,000.

The key initiatives we have planned for 2024/2025 include:

- continue the Business Improvement District (BID) targeted rate and work with the Glen Eden Business Association on ways to take Glen Eden forward
- develop in collaboration with community and key stakeholders a Glen Eden Community-led Plan to help make Glen Eden a safe, attractive, welcoming and inclusive place
- deliver the Heritage Conference.

The local planning and development activity, including the key initiatives outlined above contribute towards achieving the following outcome/s in the Waitākere Ranges Local Board Plan:

- thriving, sustainable villages that people take pride in
- our parks and open spaces provide opportunities for recreation and enjoyment by the surrounding local communities, and a place for nature
- people from our diverse communities are connected and feel as though they belong.

Levels of Service

We measure our performance against the following measures for each local priority. The level of service statement is in bold below.

Performance measure	Actual 2022/2023	Annual Plan Target 2023/2024	Long-term Plan Target 2024/2025
Support a strong local economy			
Percentage of Business Associations meeting their Business Improvement District (BID) targeted rate grant agreement obligations	100%	100%	100%



Local Environmental Management

We support healthy ecosystems and sustainability through local board-funded initiatives such as planting, pest control, stream and water quality enhancements, healthy homes, and waste minimisation projects.

Our annual operating budget to deliver these activities is \$1.5 million.

The key initiatives we have planned for 2024/2025 include:

- support and fund community groups and individuals who work to tackle pest plants and animals, particularly in the Heritage Area
- continue to support and fund activities which aim to protect the environment, including restoring and maintaining native ecosystems, especially those impacted by storm events
- celebrate members of the community who undertake environmental action in the Waitākere Ranges local board area with activities such as the Love Your Place Awards
- continue to support a range of activities through the Heritage Area budget, including the Waitākere Ranges Welcome Pack, the long-tailed bat (pekapeka) community education project and the provision of community weed bins
- continue to work on responses to climate change.

The local environmental management activity and key initiatives outlined above contribute towards achieving the following outcome/s in the Waitākere Ranges Local Board Plan:

- ecosystems are protected, restored and enhanced in the Waitākere Ranges Heritage Area
- our parks and open spaces provide opportunities for recreation and enjoyment by the surrounding local communities, and a place for nature
- we understand climate change risks, take action to reduce our climate impact, and are prepared to adapt and respond to future events.

Levels of Service

We measure our performance against the following measures for each local priority. The level of service statement is in bold below.

Performance measure	Actual 2022/2023	Annual Plan Target 2023/2024	Long-term Plan Target 2024/2025				
Protect, improve and minimise risks to the natural environments and cultural heritage							
Number of properties visited for plant pest control.	New Measure	New Measure	150				

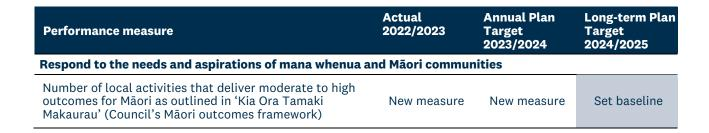
Local Governance

Activities in this group support the local board to engage with and represent their communities and make decisions on local activities. This support includes providing strategic advice, leadership of the preparation of local board plans, support in developing local board agreements, community engagement including relationships with mana whenua and Māori communities, and democracy and administrative support.

Our annual operating budget to deliver these activities is \$676,000.

Levels of Service

We measure our performance against the following measures for each local priority. The level of service statement is in bold below.



Funding Impact Statement

This prospective funding impact statement has been prepared to meet the requirements of Section 21(5) of the Local Government (Auckland Council) Act 2009. It covers the year from 1 July 2024 to 30 June 2025 and outlines the council's sources of funding for local activities in this local board area and our plan to apply them.

Sources of operating funding: General rates, UAGCs, rates penalties Targeted rates Subsidies and grants for operating purposes Fees and charges Local authorities fuel tax, fines, infringement fees and other receipts Total operating funding	12,989 95 11 110 476 13,682	2024/2025 12,259 103 11 115
Targeted rates Subsidies and grants for operating purposes Fees and charges Local authorities fuel tax, fines, infringement fees and other receipts	95 11 110 476	103 11 115
Subsidies and grants for operating purposes Fees and charges Local authorities fuel tax, fines, infringement fees and other receipts	11 110 476	11 115
Fees and charges Local authorities fuel tax, fines, infringement fees and other receipts	110 476	115
Local authorities fuel tax, fines, infringement fees and other receipts	476	
Total operating funding	12 690	481
	13,002	12,970
Applications of operating funding:		
Payment to staff and suppliers	11,225	10,593
Finance costs	481	1,000
Internal charges and overheads applied	1,769	1,369
Other operating funding applications	0	0
Total applications of operating funding	13,475	12,962
Surplus (deficit) of operating funding	207	8
Subsidies and grants for capital expenditure Development and financial contributions Increase (decrease) in debt Gross proceeds from sale of assets Lump sum contributions Other dedicated capital funding Total sources of capital funding	0 0 1,978 0 0 0 1,978	0 0 2,331 0 0 0 2,331
Application of capital funding:		
Capital expenditure:		
- to meet additional demand	105	730
- to improve the level of service	37	266
- to replace existing assets	2,043	1,343
Increase (decrease) in reserves	0	0
Increase (decrease) in investments	0	0
Total applications of capital funding	2,184	2,339
· · · · · · · · · · · · · · · · · · ·	_, ·	
Surplus (deficit) of capital funding	(207)	(8)
Funding balance	0	0



Appendix A: Advocacy initiatives

A key role of the local board is to advocate for initiatives that the local board may not have decision-making responsibility or funding for but recognise the value it will add to the local community.

The key initiatives that the local board advocated for as part of the long-term plan are in the table below. These advocacy initiatives were considered by the Governing Body when making decisions and some may continue to be considered by the council group throughout the duration of the Long-term Plan.

Initiative	Description
Waitākere Ranges Heritage Area funding	The Waitākere Ranges Local Board urges council to fund the Waitakere Ranges Heritage Area projects to an appropriate level, noting our support for Te Kawerau ā Maki's proposal to increase the fund to \$5 million per year. We consider this increase as consistent with Council's obligations under section 22 of the Waitākere Ranges Heritage Area Act.
Surf Club Funding	We support accelerated funding for reconstruction of Te Henga / Bethells Surf Life Saving Club which is extremely compromised.
Te Kawerau ā Maki Marae	We fully support Auckland Council providing significant support for Te Kawerau ā Maki's plans to construct a marae at Te Henga.
Bus services to outer area	The Board fully supports trialling a bus service, with smaller buses to serve Piha and Huia.
Glen Eden town centre	We support Glen Eden town centre redevelopment being promoted. We also note that previous plans for improvement were completed in 2010, 2013 and 2018 (local board OLI) and the Waitākere Ranges Local Board lost \$3.5 million of its Transport Capital Funding, which was set aside but for the Glen Eden OLI.
West Auckland pool	The Board fully supports the construction of a second and third pool in West Auckland in Whau and in Henderson-Massey local board areas. We note that West Wave is consistently packed and that while Central Auckland has six pools, East Auckland has two, the North Shore has five and South Auckland has seven, West Auckland only has one publicly owned pool.

Appendix B: How to contact your Local Board

Local boards have been established to enable local representation and decision-making on behalf of local communities. You are encouraged to contact your elected members to have your say on matters that are important to your community.



Greg Presland Chairperson	
m. 021 998 411	

greg.presland@aucklandcouncil.govt.nz




Linda Potauaine m. 027 332 0262 linda.potauaine@aucklandcouncil.govt.nz



Mark Allen

m. 021 378 791 mark.allen@aucklandcouncil.govt.nz





Deputy Chairperson m. 027 575 3102

Michelle Clayton

michelle.clayton@aucklandcouncil.govt.nz

Liz Manley

m. 027 279 2704 liz.manley@aucklandcouncil.govt.nz

Sandra Coney m. 021 446 370

sandra.coney@aucklandcouncil.govt.nz

The board can be contacted on:

waitakererangeslocalboard@aucklandcouncil.govt.nz

For general enquiries, assistance and information, phone 09 301 0101 any time or visit www.aucklandcouncil.govt.nz

Local board meetings, agendas and minutes are available on the Auckland Council website: www.aucklandcouncil.govt.nz > About council > Meetings and agendas

Auckland Council disclaims any liability whatsoever in connection with any action taken in reliance of this document for any error, deficiency, flaw or omission contained in it. <u>Auckland Council Long-term plan 2024-2034 Volume 3: Local Board information and agreements</u>

